

= BLEED AREA



= FINISHED SIZE

00000

= SAFE AREA

## **BLEED AREA**

N/A

(No bleed required)

Area of art that is used for finishing product.

Background color/image should extend into this area.

### **FINISHED SIZE**

See Following Pages

Area of art that is still visible after finishing product. Background color/image should extend into bleed area.

# **SAFE AREA**See Following Pages

Area of art that is safe to have all important info. Keep all logos, images, and text within this area.

Using PMS colors in your artwork is recommended but an exact match can not be guaranteed.

Dye-Sub products are printed CMYK (4 color) process from your file.

All images must be embedded and all fonts must be outlined.






- Adobe Illustrator (.ai, .pdf, .eps)
- All Fonts Outlined
- Images Embedded



- Adobe Photoshop (.psd, .tif, .jpg)
- 200 DPI at 100% Scale



= BLEED AREA



= FINISHED SIZE



= SAFE AREA

#### **BLEED AREA** N/A

(No bleed required)

Area of art that is used for finishing product.

Background color/image should extend into this area.

### **FINISHED SIZE**

26.75"W x 31.188"H

Area of art that is still visible after finishing product. Background color/image should extend into bleed area.

## SAFE AREA

24.75"W x 29.188"H

Area of art that is safe to have all important info. Keep all logos, images, and text within this area.

Using PMS colors in your artwork is recommended but an exact match can not be guaranteed.

Dye-Sub products are printed CMYK (4 color) process from your file.

All images must be embedded and all fonts must be outlined.



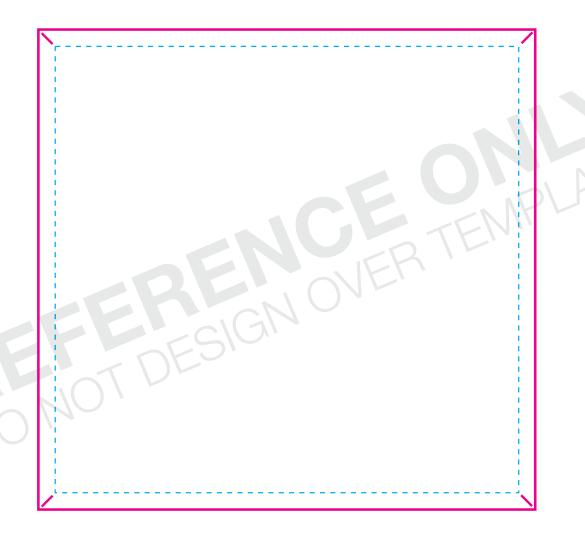


- Adobe Illustrator (.ai, .pdf, .eps)
- All Fonts Outlined
- Images Embedded



- Adobe Photoshop (.psd, .tif, .jpg)
- 200 DPI at 100% Scale





= BLEED AREA



= FINISHED SIZE



= SAFE AREA

#### BLEED AREA N/A

(No bleed required)

Area of art that is used for finishing product.

Background color/image should extend into this area.

## FINISHED SIZE

29.5"W x 28.5"H

Area of art that is still visible after finishing product. Background color/image should extend into bleed area.

# **SAFE AREA** 27.5"W x 26.5"H

Area of art that is safe to have all important info. Keep all logos, images, and text within this area.

Using PMS colors in your artwork is recommended but an exact match can not be guaranteed.

Dye-Sub products are printed CMYK (4 color) process from your file.

All images must be embedded and all fonts must be outlined.







- Adobe Illustrator (.ai, .pdf, .eps)
- All Fonts Outlined
- Images Embedded



- Adobe Photoshop (.psd, .tif, .jpg)
- 200 DPI at 100% Scale





= BLEED AREA

= FINISHED SIZE

0455 4554

= SAFE AREA

### BLEED AREA N/A

(No bleed required)

Area of art that is used for finishing product.
Background color/image should extend into this area.

# FINISHED SIZE 26.75"W x 56"H

Area of art that is still visible after finishing product. Background color/image should extend into bleed area.

# **SAFE AREA** 24.75"W x 54"H

Area of art that is safe to have all important info. Keep all logos, images, and text within this area.

Using PMS colors in your artwork is recommended but an exact match can not be guaranteed.

Dye-Sub products are printed CMYK (4 color) process from your file.

All images must be embedded and all fonts must be outlined.




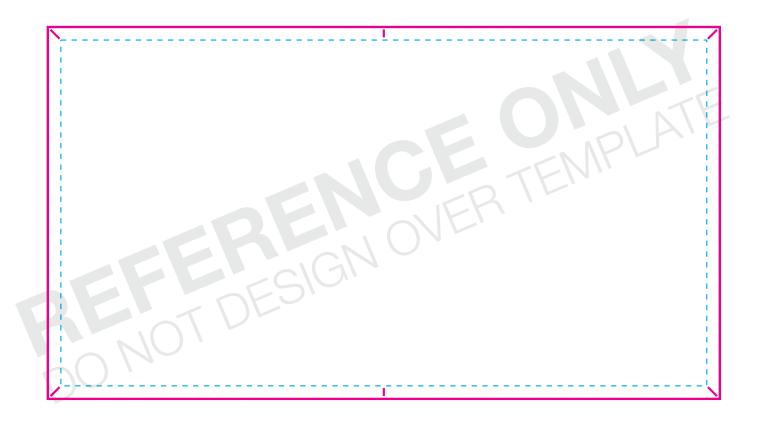


- Adobe Illustrator (.ai, .pdf, .eps)
- All Fonts Outlined
- Images Embedded



- Adobe Photoshop (.psd, .tif, .jpg)
- 200 DPI at 100% Scale





= BLEED AREA



= FINISHED SIZE



= SAFE AREA

#### BLEED AREA N/A

(No bleed required)

Area of art that is used for finishing product.

Background color/image should extend into this area.

## FINISHED SIZE

51.5"W x 28.5"H

Area of art that is still visible after finishing product. Background color/image should extend into bleed area.

# **SAFE AREA** 49.5"W x 26.5"H

Area of art that is safe to have all important info. Keep all logos, images, and text within this area.

Using PMS colors in your artwork is recommended but an exact match can not be guaranteed.

Dye-Sub products are printed CMYK (4 color) process from your file.

All images must be embedded and all fonts must be outlined.




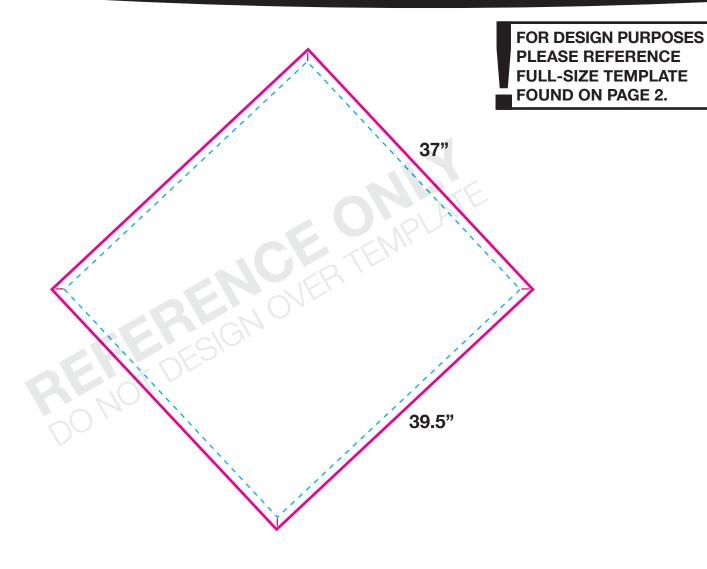


- Adobe Illustrator (.ai, .pdf, .eps)
- All Fonts Outlined
- Images Embedded



- Adobe Photoshop (.psd, .tif, .jpg)
- 200 DPI at 100% Scale





BLEED AREA

= FINISHED SIZE

00000

= SAFE AREA

## **BLEED AREA**

N/A

(No bleed required)

Area of art that is used for finishing product. Background color/image should extend into this area.

### **FINISHED SIZE**

39.5"W x 37"H

Area of art that is still visible after finishing product. Background color/image should extend into bleed area.

# **SAFE AREA** 37.5"W x 35"H

Area of art that is safe to have all importan info. Keep all logos, images, and text within this area.

Using PMS colors in your artwork is recommended but an exact match can not be guaranteed.

Dye-Sub products are printed CMYK (4 color) process from your file.

All images must be embedded and all fonts must be outlined.





- Adobe Illustrator (.ai, .pdf, .eps)
- All Fonts Outlined
- Images Embedded



- Adobe Photoshop (.psd, .tif, .jpg)
- 200 DPI at 100% Scale

